2.5" Square Adjustable, Super Narrow Spot

#### PROJECT:

#### TYPE:

#### Features

A tight sub-10° with high Center Beam Candlepower and no spill or secondary beam preventing the light from spreading beyond the intended area, creating a clean and well-defined light pattern. The Hornet 2.5 Super Narrow Spot allows for precise control over the direction of the light, allowing designers to create dramatic effects or draw attention to specific elements. It's a powerful lighting solution that enhances the visual impact of your space and adds a touch of elegance and sophistication to your decor.

# HDL2.5-SA



amerl

#### **Product Overview**

Recessed Round Adjustable
7W, 9W
11,572
2400K, 2700K, 3000K, 3500K
90+ typ.
Wired: TRIAC & ELV, Hi-lume®, 0-10V, DALI
Wireless: Lutron Athena RF node, BubblyNet Bluetooth

#### Certifications



#### **Fixture Summary**

Performance Data						
Watts	Delivered Lumens	LPW	CBCP	Color Temp, CRI		
6	337	48.1	9026	3000K, 90+		
9	432	49.1	11,572	3000K, 90+		

Data is based on 3000K-90+ IES files available on website.

#### **Electrical Data**

	7W	1	90	1
Voltage	System Watts	Amps	System Watts	Amps
120V	6	0.06	9	0.08
277V	6	0.03	9	0.03

Electronic constant current LED driver.

#### Fixture Type

Fixture Type					
Round/Square	New Construction	Trim	Trimless	Millwork	
Yes Yes		Yes	Yes	Yes	

See separate spec sheet for Square trims

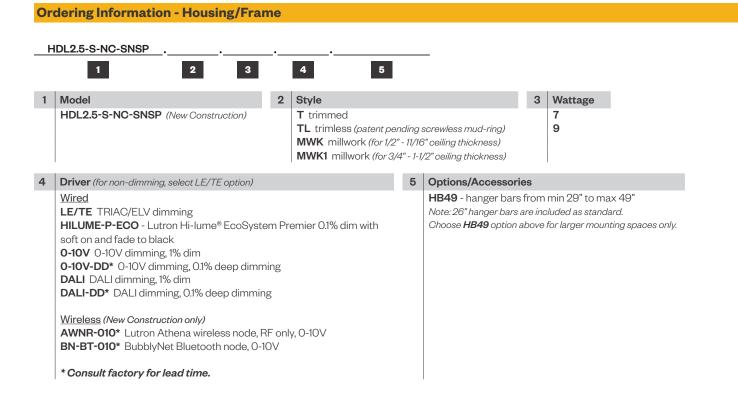


2.5" Square Adjustable, Super Narrow Spot

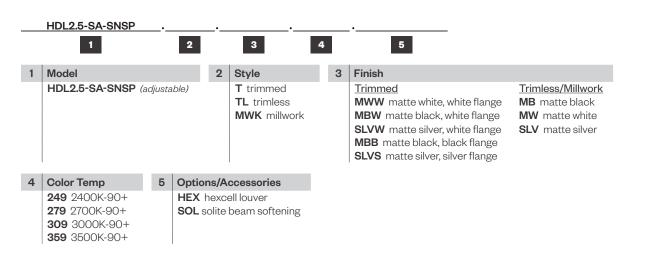


#### PROJECT:

TYPE:



#### **Ordering Information - Trim**



2.5" Square Adjustable, Super Narrow Spot

#### PROJECT:

#### TYPE:

## amerlux

#### Specifications

#### Application

Retail and commercial ambient, hospitality lighting

#### Optical

Beam spreads: Super Narrow Spot 9.6° Tilt: 40° max

#### LED

Color Temp Options: 2400K, 2700K, 3000K, 3500K CRI: 90+ typ. R9 Values: 55 *(92 CRI)* Life: 50,000+ hrs, > 70% of initial lumens at 50,000 hrs

#### Electrical

Wattage: 7W, 9W

Electronic constant current LED driver, universal operating voltage 120/277VAC input.

This product complies with IEEE C62.41 for surge endurance up to 2.5KV. Amerlux® recommends using additional surge protection with this unit (supplied by others), surge and over voltage damage is not covered under warranty.

#### Drivers

Universal Operating Voltage 120/277VAC. Smooth linear dimming curve to minimum dim of 1% or 0.1%. UL8750 with Class 2 output. Complies with FCC Part 15, Class A. UL Listed Class P. Built-in protection feature (short circuit, overload, Thermal, 2.5kV surge).

See dimming compatibility page for additional information.

Finish Powd

Powder coat paint/wet paint Consult factory for custom finishes

#### Mounting

26" Hanger bars included.

Optional **HB49** - hanger bars from min 29" to max 49" available. **Trimmed Fixture:** 

For use in grid or sheetrock ceilings, 1/2" to 1-1/2" standard.

Trimless Fixture:

For use in sheetrock ceilings, max ceiling thickness 1-1/2".

Patent pending screwless mud-ring.

#### Millwork Fixture:

Millwork extension collars are based on ceiling material specifications and thickness. Provides flush trim appearance level with ceiling material. Max thickness 1-1/2".

Ceilings thicker than 3/4" will require an extension collar. Consult factory for ceilings above 1-1/2" thickness (downlight & wall wash only).

#### Certifications

CSA damp as tested to UL 1598 standards IC/AT rated (optional, 12W max) Damp location

#### Warranty

5 year limited warranty (see Amerlux website for details)

#### Accessories



Hexcell Louver, Solite Lens



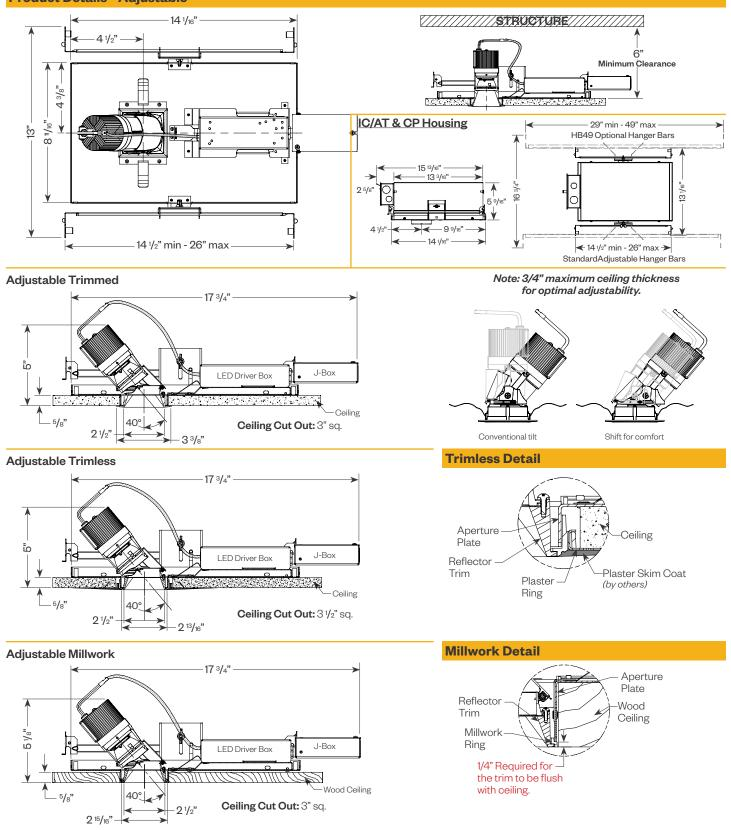
2.5" Square Adjustable, Super Narrow Spot





**Product Details - Adjustable** 

TYPE:



**Delta Intelligent Building Technologies** 

178 Bauer Drive, Oakland, NJ 07436 • P: 973-882-5010 F: 973-882-2605 • amerlux.com Amerlux reserves the right to change details that do not affect overall function and performance. LIT-2422 • 07/11/25 • Page 4 of 7

2.5" Square Adjustable, Super Narrow Spot



#### **PROJECT:**

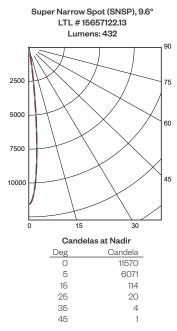
TYPE:

#### **Performance Data**

Multiplying Factors: (Multiplying Factor is based on 3000K-90+ 120V IES file on website)

tage: 7W	9W	CCT:	2400K-90+	2700K-90+	3000K-90+	
1.0		-	0.83	0.96	1.0	
1.0		Factor:	0.83	0.96	1.0	

#### 9W LED, 3000K-90+



#### **Application Data**

#### Notes and Definitions:

Beam spread is to 50% center beam candlepower (CBCP). D=Distance to floor or wall.

FC=Footcandles on floor or wall at center beam aiming location.
 L=Effective Visual Beam length in feet (50% of maximum footcandle level).
 W=Effective Visual Beam width in feet (50% of maximum footcandle level).



	$\bigwedge$		Aiming Horizon Footcane	tal
	D	FC	L	W
∝≧∟	5.0'	181	1.3	1.3
SUPER ARRO SPOT	7.5'	126	1.6	1.6
SIAF	10.0'	87	2.0	2.0
z	12.5'	62	2.5	2.5



**Delta Intelligent Building Technologies** 

#### 2.5" Square Adjustable, Super Narrow Spot

#### **PROJECT:**

#### TYPE:

**TRIAC Wiring Diagram** 

TRIAC

Dimming

Control

Bl<u>ack</u>

White

Green

#### **Dimming Compatibility**

Amerlux" Hornet" fixtures are compatible with all major dimming protocols prevalent in the United States. Please see below for general compatibilities and wiring diagrams. Amerlux recommends testing your unique dimming configuration as the exact full configuration (Dimmer, Fixture Quantity, Voltage, etc) may affect dimming performance.

#### --- NOTE: INFORMATION BELOW IS FOR WIRED DIMMERS ONLY. FOR WIRELESS DIMMERS, CONSULT FACTORY ---

Line

Ground

Neutral

#### TRIAC (Forward Phase) DIMMING (Standard)

Utilizes standard TRIAC dimmers that are in wide use in installations across the US. Best for retrofit applications where TRIAC dimmers are installed.

#### Notes:

Notes:

- 120VAC or 277VAC\*
- Dims down to 5% light output (most cases)
- · Consult Dimming manufacturer for installation
- instructions DO NOT SHARE NEUTRALS!
- Must meet dimmer Minimum Load Requirements per dimming manufacturer

ELV - Electronic Low Voltage (Reverse Phase) DIMMING (Standard)

#### Compatible Dimmers\*:

Utilizes specialized "ELV" dimmers.

• 120VAC or 277VAC\*

dimming manufacturer

Wall Box (TRIAC 120VAC)	Central System
Lutron "Diva"	Lutron "GP" Panel
Lutron "Nova-T"	Lutron Grafik Eye QS
Lutron "Maestro"	
Lutron "Skylark"	

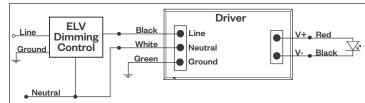
• Dims down to 5% light output (most cases)

· Consult Dimming manufacturer for installation instructions - DO NOT SHARE NEUTRALS!

· Must meet dimmer Minimum Load Requirements per

ELV

**ELV Wiring Diagram** 



Compatible Dimmers <sup>+</sup> :				
Wall Box (ELV 120VAC)	Wall Box (ELV 277VAC)	Central System		
Lutron "Diva"	Leviton Revoir II AWSMT-E	Lutron "GP" Panel with PHPM-PA 120/277VAC		
Lutron "Nova-T"		Lutron Grafik Eye QS with PHPM-PA 120/277VAC		
Lutron "Maestro"				
Lutron "Skylark"				
Leviton "Surslide"				
Leviton "Vizio"				

#### Notes:

\* Driver is 277VAC dimmable with appropriate dimmer (by others). All provided wiring diagrams show 120VAC wiring colors and method. Please refer to 277VAC dimmer installation instructions for 277VAC wiring diagrams.

\* The absence of a dimmer from the lists above does not imply incompatibility. Please consult factory for compatibility inquiries.



**Delta Intelligent Building Technologies** 



Red

Black

 $\sum$ 

Driver

Line

Ground

• Neutral

#### 2.5" Square Adjustable, Super Narrow Spot

#### PROJECT:

#### TYPE:

#### **Dimming Compatibility** (continued)

Amerlux<sup>®</sup> Hornet<sup>®</sup> fixtures are compatible with all major dimming protocols prevalent in the United States. Please see below for general compatibilities and wiring diagrams. Amerlux recommends testing your unique dimming configuration as the exact full configuration (Dimmer, Fixture Quantity, Voltage, etc) may affect dimming performance.

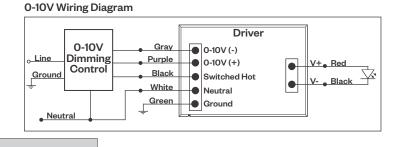
#### --- NOTE: INFORMATION BELOW IS FOR WIRED DIMMERS ONLY. FOR WIRELESS DIMMERS, CONSULT FACTORY ---

#### 0-10V DIMMING

Integrates into a variety of building management and daylighting controls

#### Notes:

- 120VAC or 277VAC\*
- Dims down to 1% light output
- Requires interface to turn off power to driver
- Consult Dimming manufacturer for installation instructions - DO NOT SHARE NEUTRALS!



### Wall Box Central System Lutron "Diva" - DVSTV Leviton Renoir II 0-10V Lutron Grafik Eye with GRX-TVI Interface

#### LUTRON LDE1 DIMMING

Compatible Dimmers<sup>+</sup>:

Integrates into Lutron EcoSystem building management

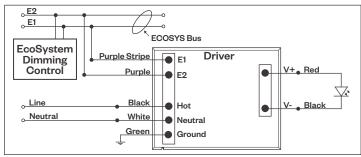
#### Notes:

- 120VAC or 277VAC\*
- Dims down to 1% light output
- EcoSystem Control
- Consult Dimming manufacturer for installation
   instructions DO NOT SHARE NEUTRALS!

#### Compatible Dimmers<sup>+</sup>:

Lutron ECO System	Central System
Pow Pak Dimming Modules	Lutron EcoSystem compatible controls
Energi Savr Node	
Grafik Eye QS/Homeworks	
QS Control Unit	
Quantum Hub	
Homeworks QS/My Room	

LDE1 (HILUME-H-ECO) EcoSystem Digital Control Wiring Diagram



#### DALI DIMMING

Digital control protocol allows individual fixture control

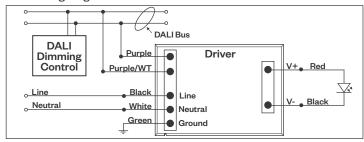
#### Notes:

- 120VAC 277VAC\*
- · Dims down to 1% light output in most cases

#### Compatible Dimmers<sup>+</sup>:

Wall Box (3-Wire Fluorescent)	Central System			
Leviton CD250 Controller	Dynalite			
	Fifth Light			

#### DALI Wiring Diagram



#### Notes:

- \* Driver is 277VAC dimmable with appropriate dimmer (by others). All provided wiring diagrams show 120VAC wiring colors and method. Please refer to 277VAC dimmer installation instructions for 277VAC wiring diagrams.
- \* The absence of a dimmer from the lists above does not imply incompatibility. Please consult factory for compatibility inquiries.



