2" Exterior Wall Mounted Cylinder, Down Light Only



# PROJECT:

# TYPE:

#### **Features**

The Rook X family of small scale architectural exterior cylinders includes wall mounted fixtures in either a dual output *(Up/Down)* light, or a single *(Up or Down)* configurations. An integral driver and a smooth, seamless body allow the fixture to fit in a wide variety of commercial, hospitality, retail and high end residential applications both Indoor or Outdoor in Wet Locations. Various optical accessories, beam shaping films or a hexcell louver can be changed or added in the field.



#### **Product Overview**

Туре:	Round Wall Mount, Down Light Only
Wattage:	12W
Color Temp:	2700K, 3000K, 3500K, 4000K
CRI:	83 typ. or 90+ typ.
Dimming:	Integrated driver with 3 dimming protocols is standard ( <i>TRIAC &amp; ELV or 0-10V</i> ), 120-277V
Operating Temp:	-40°C to +40°C
Weight:	2.1 lbs





#### **Fixture Summary**

- - -

Pe	Performance Data									
I	Distribution	Spot 15°	Narrow Flood 22°	Flood 28°	Wide Flood 45°	Very Wide Flood 71°				
	Downward	1054	1001	980	974	833				
-										

Data shown for 3000K, 80 CRI. For other CCT and CRI options see pg 4.

#### **Electrical Data**

-

System Watts	Amps		
12	0.10		
12	0.04		
	12		

Electronic constant current LED driver.



2" Exterior Wall Mounted Cylinder, Down Light Only

# amerlux

# PROJECT:

TYPE:

#### **Ordering Information**

	RKX-DW	/	_•_							
	1	2			3 4			5		
1	Model		2	Finis	h		3	Beam Spread		
	RKX-DW (down light only, 12W)			Standard Colors				<b>SP</b> spot, 15°		
				ABZ architectural bronze				NF narrow flood, 22°		
				BLK smooth satin black				MFL medium flood, 25°		
				Premium Colors				FL flood, 28°		
				<b>SDS</b> stardust silver				WF wide flood, 45°		
				<b>TBK</b> textured black				VWF very wide flood, 60°		
				WHT white				<b>LS6020</b> linear spread, 60°x20°		
				RAL or oustom colors available, consult factory.				LS9060 linear spread, 90°x60°		
4	Color Temp			5	Optical Accessories					
	<u>83 CRI</u>	<u>90+ CRI</u>			HEX-D hexcell louver in	n dc	own	ward light source		
	<b>27</b> 2700K-83	279 2700K-90-	F							
	<b>30</b> 3000K-83	<b>309</b> 3000K-90	+							
	<b>35</b> 3500K-83	<b>359</b> 3500K-90-	+							
	<b>40</b> 4000K-83	<b>409</b> 4000K-90	+							

### **Ordering Information - Additional or Replacement Optical Films**

	Luminaire Optics		Secondary Optic Information (Films)			
Optic	Nominal Distribution	Description	Part # for Secondary Optics	Description		
SP	17°	Spot	NA	Standard Optic		
NF	22°	Narrow Flood	665-0050-1	10° Optical Film		
MfL	25°	Medium Flood	665-047-7	15° Optical Film		
FL	28°	Flood	665-0051-1	20° Optical Film		
WF	45°	Wide Flood	665-0052-1	30° Optical Film		
VWF	60°	Very Wide Flood	665-0054-1	60° Optical Film		
LS60x20	60°x20°	Asymmetric	665-0062-01	60°x20° Optical Filr		
LS90x60	90°x60°	Asymmetric	665-0063-04	90°x60° Optical Filr		
Multiple	Multiple	Kit with all options	301-14781	All above included		
All	NA	Film Mounting Ring	607-0386	Mounting Ring for Filr		

Part #'s above are used to order additional or replacement films. When specifying the original configuration the optic is already included.



2" Exterior Wall Mounted Cylinder, Down Light Only

# PROJECT:

### TYPE:

#### **Specifications**

#### Application

Commercial, hospitality, retail and high end residential exterior wall mounted fixtures

#### Construction

Extruded aluminum housing Die-cast neck and wall plate Extruded aluminum heat sink Machined aluminum bezel and top plate

#### Optical

Amerlux Designed TIR optical system **Beam Spreads:** Spot 15°, Narrow Flood 22°, Medium Flood 25°, Flood 31°, Wide Flood 45°, Very Wide Flood 71°, Linear Spread Lens 60° x 20°, 90° x60°

#### LED

Color Temp Options: 2700K, 3000K, 3500K, 4000K CRI: 83 typ. or 90+ typ. R9 Values: 11 *(83 CRI)*, 55 *(90+ CRI)* Binning: 3 MacAdam *(SDCM)* Life: 50,000+ hrs, > 70% of initial lumens at 50,000 hrs

### Electrical

#### Wattage: 12W

Electronic constant current LED driver, 120V-277V input

This product complies with IEEE C62.41 for surge endurance up to 2.5KV. Amerlux® recommends using additional surge protection with this unit (supplied by others), surge and over voltage damage is not covered under warranty.

#### Driver

Integrated driver with 3 built in dimming protocols is standard (*TRIAC, ELV* or 0-10V) TRIAC / ELV dimming at 120V only (*dimming to 1%*) 0-10V dimming at 120V or 277V (*dimming to 2%*)

#### Finish

UV resistant polyester powder coat

#### Mounting

Stainless steel wall mounted bracket

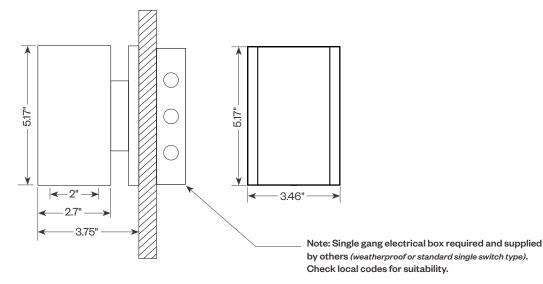
#### Certifications

CSA listed for wet location

#### Warranty

5 year limited warranty

#### **Product Details**





2" Exterior Wall Mounted Cylinder, Down Light Only



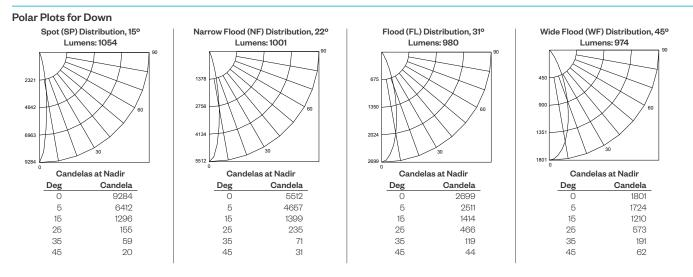
### PROJECT:

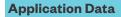
TYPE:


#### **Performance Data**

Multiplying Factors: (Multiplying Factor is based on 3000K-83 120V IES file on website)


CCT:	2700K-83	3000K-83	3500K-83	4000K-83	2700K-90+	3000K-90+	3500K-90+	4000K-90+
Factor:	0.96	1.0	1.02	1.04	0.80	0.83	0.87	0.90








Narrow Flood (NF) Distribution, 22°



Wide Flood (WF) Distribution, 45°



# **Rook X** 2" Exterior Wall Mounted Cylinder, Down Light Only



# PROJECT:

### TYPE:

#### **Dimming Compatibility**

Amerlux<sup>®</sup> Rook<sup>®</sup> fixtures are compatible with all major dimming protocols prevalent in the United States. Please see below for general compatibilities and wiring diagrams. Amerlux recommends testing your unique dimming configuration as the exact full configuration (*Dimmer, Fixture Quantity, Voltage, etc.*) may affect dimming performance.

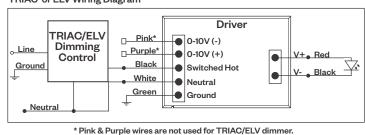
#### --- NOTE: INFORMATION BELOW IS FOR WIRED DIMMERS ONLY. FOR WIRELESS DIMMERS, CONSULT FACTORY ---

#### TRIAC (Forward Phase) DIMMING (Standard) or ELV - Electronic Low Voltage (Reverse Phase) DIMMING (Standard)

#### TRIAC or ELV Wiring Diagram



- TRIAC/ELV dimming at 120V only (dimming to 1%)
- Consult Dimming manufacturer for installation
  instructions DO NOT SHARE NEUTRALS!
- Must meet dimmer Minimum Load Requirements per dimming manufacturer



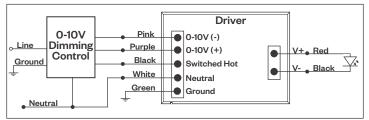
#### 0-10V - DIMMING (-0-10V Option)

Integrates into a variety of building management and daylighting controls

#### Notes:

- 0-10V diming at 120V or 277V\* (dimming to 2%)
- Requires interface to turn off power to driver
- Consult Dimming manufacturer for installation instructions - DO NOT SHARE NEUTRALS!

0-10V Wiring Diagram



#### Notes:

- \* Driver is 277VAC dimmable with appropriate dimmer (by others). All provided wiring diagrams show 120VAC wiring colors and method. Please refer to 277VAC dimmer installation instructions for 277VAC wiring diagrams.
- \* The absence of a dimmer from the lists above does not imply incompatibility. Please consult factory for compatibility inquiries.

